

Submittal Data

PROJECT:	UNIT TAG:	QUANTITY:	
	TYPE OF SERVICE:		
REPRESENTATIVE:	SUBMITTED BY:	DATE:	
ENGINEER:	APPROVED BY:	DATE:	
CONTRACTOR:	ORDER NO.:	DATE:	



Note! Product picture may differ from actual product

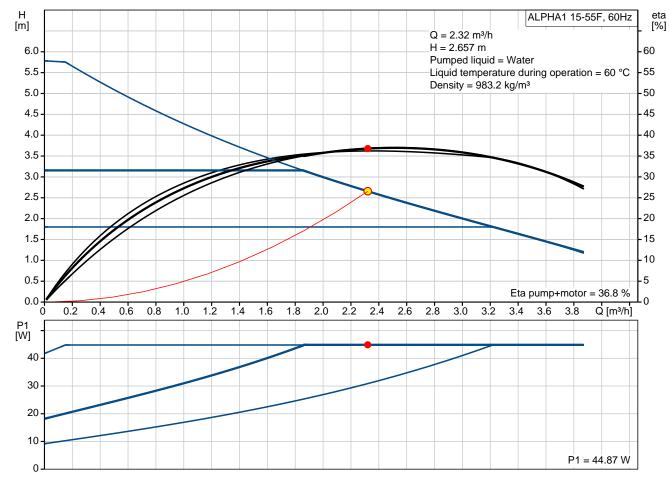
ALPHA1 15-55F

Grundfos ALPHA1 pumps are high-efficiency circulators, designed for circulating liquids in heating systems, and for domestic hot-water recirculation. Featuring three constant-pressure control modes. Suitable as an upgrade and replacement pump.

Conditions	Conditions of Service			
Flow:	2.32 m ³ /h			
Head:	2.657 m			
Efficiency:	36.8 %			
Liquid:	Water			
Temperature:	60 °C			
NPSH required:	m			
Viscosity:				
Specific Gravity:	0.985			

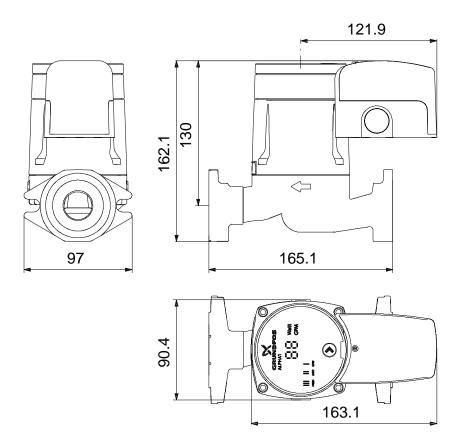
Pump Data	
Maximum operating pressure:	10 bar
Liquid temperature range:	2 110 °C
Maximum ambient temperature:	40 °C
Approvals:	ETL, FCC
Pipe connection:	1 1/2
Product number:	99287256

Motor Data			
P1 max:	5 45 W		
Rated voltage:	115 V		
Mains frequency:	60 Hz		
Enclosure class:	IP42		
Insulation class:	F		
Motor protection:	NONE		
Thermal protection:	ELEC		
l			





Submittal Data



Materials:

Pump housing: Cast iron

EN 1561 EN-GJL-150

Impeller: Composite



Date: 03/05/2019

Qty. | Description

1 ALPHA1 15-55F



Note! Product picture may differ from actual product

Product No.: 99287256

Grundfos ALPHA1

Grundfos ALPHA1 is versatile and efficient circulator designed for heating and hot water recirculation systems. It features constant pressure control mode with three settings; Low, Intermediate, High. The intuitive one-button operation makes selection of the settings easy. The current operating mode is always visible on LED display.

Compact design

With the electronics integrated into the motor housing and standard 2-Bolt flange connection, installation into confined spaces and challenging applications are now possible. The ALPHA1 materials and design resist blockage from magnetite and iron oxide particles found in closed hydronic systems. The large LED display shows the current energy consumption in Watts and estimated flow in gallons per minute

Robust startup

Enables the ALPHA1 to continuously attempt to restart – indefinitely – in blocked rotor conditions

ALPHA1 is complete with an integrated check-valve, and nut captures for flanges. It comes in both cast iron and stainless steel models

Two options for power connections

For installation, you have the flexibility to use either our unique ALPHA Plug with line cord or the ALPHA1 with terminal box for conduit connections

Liquid:

Pumped liquid: Water Liquid temperature range: 2 .. 110 °C Selected liquid temperature: 60 °C

Density at selected liquid temperature: 983.2 kg/m³

Technical:

Actual calculated flow: 2.32 m³/h
Resulting head of the pump: 2.657 m
TF class: 110
Approvals on nameplate: ETL, FCC

Materials:

Pump housing: Cast iron

EN 1561 EN-GJL-150

Impeller: Composite

Installation:

Range of ambient temperature: 0 .. 40 °C Maximum operating pressure: 10 bar Type of connection: GF



Date: 03/05/2019

Qty. | Description

Pipe connection: 1 1/2
Pressure rating: PN 10
Port-to-port length: 165 mm

Electrical data:

Power input - P1: 5 .. 45 W
Mains frequency: 60 Hz
Rated voltage: 1 x 115 V
Maximum current consumption: 0.1 .. 0.65 A
Enclosure class (IEC 34-5): IP42
Insulation class (IEC 85): F

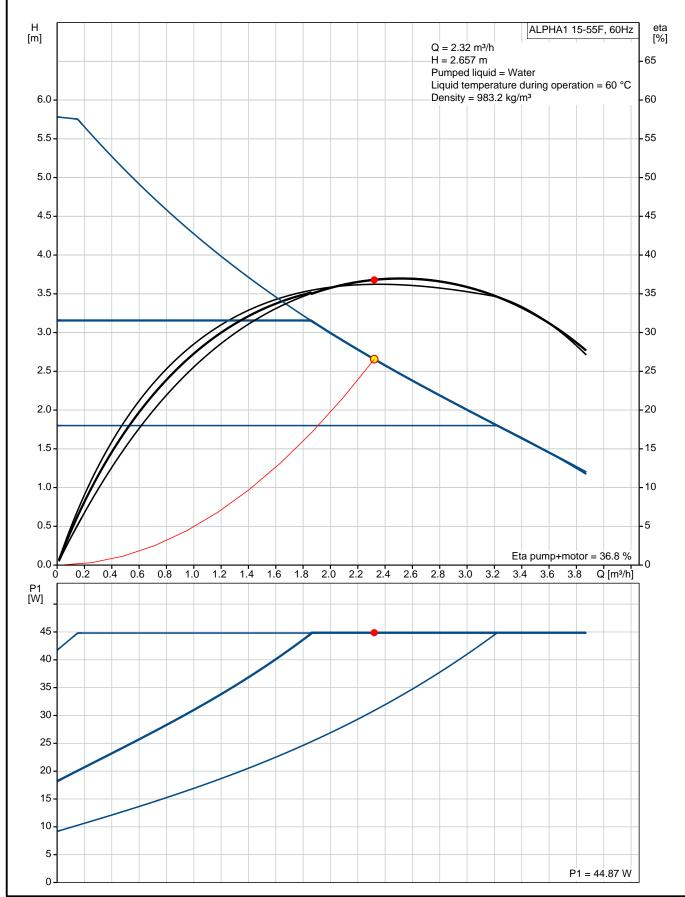
Others:

Net weight: 2.88 kg
Gross weight: 3.22 kg
Shipping volume: 0.002 m³



Date: 03/05/2019

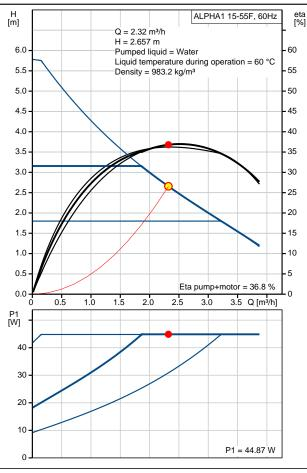
99287256 ALPHA1 15-55F 60 Hz

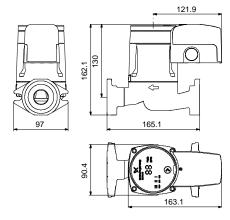


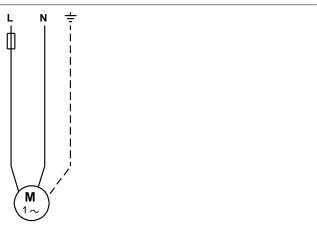


Date: 03/05/2019

Description	Value		
General information:			
Product name:	ALPHA1 15-55F		
Product No:	99287256		
EAN number:	5713826610364		
Technical:			
Actual calculated flow:	2.32 m³/h		
Resulting head of the pump:	2.657 m		
Head max:	55 dm		
TF class:	110		
Approvals on nameplate:	ETL, FCC		
Materials:			
Pump housing:	Cast iron		
	EN 1561 EN-GJL-150		
Impeller:	Composite		
Installation:			
Range of ambient temperature:	0 40 °C		
Maximum operating pressure:	10 bar		
Type of connection:	GF		
Pipe connection:	1 1/2		
Pressure rating:	PN 10		
Port-to-port length:	165 mm		
Liquid:			
Pumped liquid:	Water		
Liquid temperature range:	2 110 °C		
Selected liquid temperature:	60 °C		
Density at selected liquid temperature:	983.2 kg/m³		
Electrical data:			
Power input - P1:	5 45 W		
Mains frequency:	60 Hz		
Rated voltage:	1 x 115 V		
Maximum current consumption:	0.1 0.65 A		
Enclosure class (IEC 34-5):	IP42		
Insulation class (IEC 85):	F		
Motor protec:	NONE		
Thermal protec:	ELEC		
Controls:			
Pos term box:	6H		
Others:			
Net weight:	2.88 kg		
Gross weight:	3.22 kg		
Shipping volume:	0.002 m ³		
Sales region:	USA		



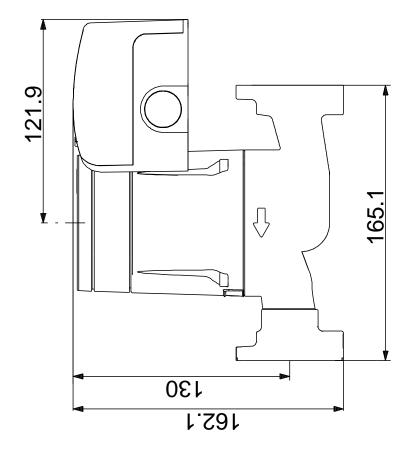


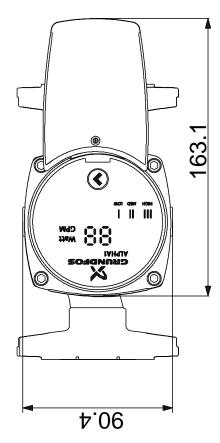


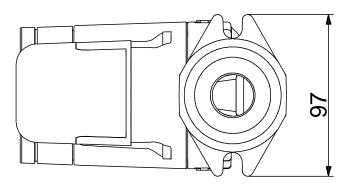


Date: 03/05/2019

99287256 ALPHA1 15-55F 60 Hz





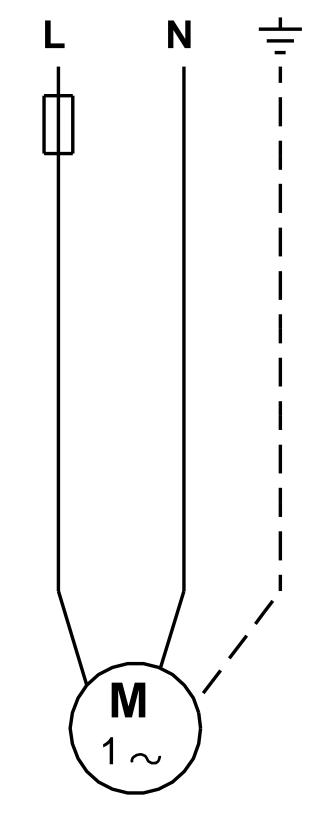


Note! All units are in [mm] unless others are stated. Disclaimer: This simplified dimensional drawing does not show all details.



Date: 03/05/2019

99287256 ALPHA1 15-55F 60 Hz



Note! All units are in [mm] unless others are stated.



Date: 03/05/2019

Order Data:

Product name: ALPHA1 15-55F

Amount: 1

Product No: 99287256

Total: Price on request